



SIMONA® Twin-Wall Sheets

The efficient solution for strong, lightweight construction

SIMONA® Twin-Wall Sheets – High stability, low weight

Our R&D team is committed to the continuous development of our product range. Thanks to innovative technical adjustments, we have managed to further improve the efficiency and stability of our length-ways-ribbed twin-wall sheets. The result: a cross-ribbed twin-wall sheet with reduced wall thicknesses – currently the only twin-wall sheet on the market that is fully certified for tank construction based on independent monitoring by TÜV Süd. Both versions of SIMONA® twin-wall sheets are characterised by high rigidity, low specific weight and good thermal insulation. In addition, they are very easy to process and machine.

Design-specific advantages

- High rigidity and strength
- High break resistance
- Rectangular tanks possible without steel reinforcement
- Lighter weight than solid material due to cavities
- Excellent sound insulation (DIN EN ISO 140-3, certificates available on request)
- Low heat transfer coefficients (k-value/U-value) based on ISO 8301, EN 1946-3

Excellent processability

SIMONA® Twin-Wall Sheets can be processed by the same methods as those used for solid materials.



Sawing



Drilling



Milling




Screw fixing

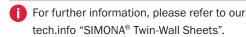


Welding

Plastic-specific advantages

- High thermal insulation
- Good electrical insulation
- Good slip properties
- High wear resistance
- High chemical resistance
- Low water absorption
- Resistant to microorganisms










SIMONA® Twin-Wall Sheet UV white

- Excellent weather resistance
- UV stabilisation
- Easy processing
- Long service life
- Less susceptible to build-up of heat in sunlight compared to black sheets
- Improved luminance inside open tanks, containers, etc. thanks to light-coloured outer walls





SIMONA Twin-Wall Sheets 08/2021

tsc@simona-group.com

SIMONA® Twin-Wall Sheets – An unlimited number of potential applications

Apparatus, equipment, machines

- Rectangular tanks without steel reinforcement
- Tanks with thermal insulation functionality (e.g. covers for electroplating baths)
- Boat construction
- Floating pontoons for pipelines and supply lines at sea
- Storm-water retention basins
- Cooling water tanks
- Sound booths
- Spray booths
- Weather booths
- Safety tanks
- Water supply tanks
- Covers for rectangular tanks and circular tanks with large diameters (wrapped tube tanks)

Construction industry

- Walk-over swimming pool floors
- Lightweight shaft bottoms or concrete-lined for floats
- Shafts
- Protective ducts for pipelines and supply lines
- Sound barriers
- Ventilation ducts
- Banner elements for leisure and sports facilities

Agriculture

- Linings for transport stalls
- Medicinal baths for horses
- Partitions
- Air scrubbers

Environment

- Biofilters
- Wastewater engineering
- Sewage sludge treatment
- Flood protection structures
- Safety drip pans





SIMONA Twin-Wall Sheets 08/2021 5

SIMONA® Twin-Wall Sheets – Product range



Cross-ribbed SIMONA® Twin-Wall Sheets

Total thickness	Thickness outer skins	Web spacing	Weight	Order number				
mm	mm	mm	kg/piece	2,000 x 1,000 mm				
SIMONA® PE 100, black								
40	6	50 x 50	38.3	010028671				
SIMONA® PE 100 UV, white 40								
SIMONA® PP-C, grey								
40	6	50 x 50	36.6	010028673				
SIMONA® PPs, grey								
40	6	50 x 50	36.3	010030171				



Total thickness	Thickness outer skins	Web spacing	Weight	Order number				
mm	mm	mm	kg/piece	3,000 x 1,000 mm				
SIMONA® PE 100, black								
54	6	108	42.4	010011108				
54	6	54	49.6	010011109				
58	8	54	61.0	010011110				
SIMONA® PP-H AlphaPlus®, grey								
SIMONA® PP-I	H AlphaPlus®,	grey						
SIMONA® PP-I	H AlphaPlus®, a	grey 108	40.7	010011104				
			40.7 47.6	010011104 010011106				
54	6	108						
54 54	6 6 8	108 54	47.6	010011106				
54 54 58	6 6 8	108 54	47.6	010011106				
54 54 58 SIMONA® PPs	6 6 8	108 54 54	47.6 58.6	010011106 010011107				

 $SIMONA^{\oplus}\ PP-C-UV\ Twin-Wall\ Sheet,\ blue\ (top)/grey\ (bottom)\ and\ SIMONA^{\oplus}\ PE\ FOAM\ Twin-Wall\ Sheet,\ white\ -\ available\ on\ request.$



SIMONA® Flat Connections

In order to simplify the extrusion welding of twin-wall sheets we offer connection profiles (flat connections).

Length	Width Thickness		Order number					
mm	mm mm mm							
SIMONA® PE 100 Flat Connections, black								
IMONA® PE 100	Flat Connection	s, black						



Stock availability of products:

bold type = available immediately; light-faced type = available on request

Cross-ribbed SIMONA® Corner Elements

Length	Leg length	Total thickness	Thickness outer skins	Web spacing	Order number
mm	mm	mm	mm	mm	

SIMONA® PE 100 Corner Elements, 90°, black

			, ,		
2,000	490	40	6	50 x 50	010030599

SIMONA® PP-C Corner Elements, 90°, grey

2,000 490 40 6 50 x 50 010030

Lengthways-ribbed SIMONA® Corner Elements

Length	Leg length	Total thickness	Thickness outer skins	Web spacing	Order number
mm	mm	mm	mm	mm	

Length	Leg length	Total thickness	Thickness outer skins	Web spacing	Order number
mm	mm	mm	mm	mm	

SIMONA® PE 100 Corner Elements, 45°, black

1,500	318	54	6	108	010014259
1,500	318	54	6	54	010014263
1,500	318	58	8	54	010014267
3,000	318	54	6	108	010014261
3,000	318	54	6	54	010014265
3,000	318	58	8	54	010014269

SIMONA®	PE 100 Co	rner Elements	, 90°, black

			, ,		
1,500	490	54	6	108	010014271
1,500	490	54	6	54	010014275
1,500	490	58	8	54	010014279
3,000	490	54	6	108	010014273
3,000	490	54	6	54	010014277
3,000	490	58	8	54	010014281

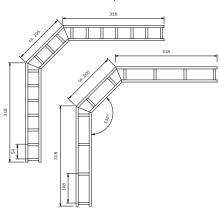
$\textbf{SIMONA}^{\$} \ \textbf{PP-H AlphaPlus}^{\$} \ \textbf{Corner Elements, 45}^{\circ}, grey$

				, , ,	<u> </u>
1,500	318	54	6	108	010014283
1,500	318	54	6	54	010014287
1,500	318	58	8	54	010014291
3,000	318	54	6	108	010014285
3,000	318	54	6	54	010014289
3,000	318	58	8	54	010014293

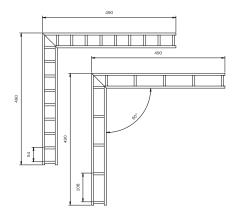
SIMONA® PP-H AlphaPlus® Corner Elements, 90°, grey

• •			=	o, o o , g. o	,
1,500	490	54	6	108	010014295
1,500	490	54	6	54	010014299
1,500	490	58	8	54	010014303
3,000	490	54	6	108	010014297
3,000	490	54	6	54	010014301
3,000	490	58	8	54	010014305

Standard Corner Element, 45°



Standard Corner Element, $90\,^\circ$



SIMONA® Twin-Wall Sheets -Material specifications

Material specifications

		SIMONA® PE 100 black	SIMONA® PE 100 UV white	SIMONA® PP-H AlphaPlus®	SIMONA® PP-C	SIMONA® PPs		
Density, g/cm³, DIN EN ISO 1183		0.96	0.96	0.91	0.91	0.95		
Impact strength, kJ/m², DIN EN ISO 179		no break	no break	no break	no break	no break		
Fire behaviour, DIN 4102		normal flammability B2 (Self-assessment without test certificate)	Low flammability B1 (Test certificate available)					
Temperature range,°C		-50 to +80	-50 to +80	0 to +100	-20 to +80	0 to +100		
Chemical resistance		very good in contact with many acids, alkalis and solvents						
Food conformity	EU	✓	-	~	-	-		
	FDA	-	-	✓	✓	_		

All specifications are deemed to be approximate values in respect of the specific material and may vary depending on the processing methods used. In general, data specified applies to average values measured on extruded sheets with a thickness of 4 mm. In the case of sheets manufactured by means of pressing, testing is generally performed on sheets with a thickness of 20 mm. Deviations from the values specified are possible if the sheets in this thickness are not available. In the case of backed sheets, all technical specifications relate to the non-backed base sheets. Information presented herein is not necessarily applicable to other products (e.g. pipes, solid rods) of the same material or products that have undergone downstream processing. Suitability of materials for a specific field of application must be assessed by the party responsible for processing or the end-user. All technical specifications presented herein are designed merely to provide assistance in terms of project planning. They do not constitute a guarantee of specific properties or qualities.

GLOBAL THERMOPLASTIC SOLUTIONS



SIMONA AG

Teichweg 16 55606 Kirn Germany

Phone +49(0)6752 14-0 +49(0)6752 14-211 mail@simona-group.com www.simona.de





